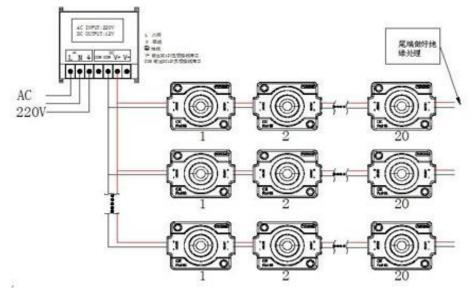
Technical Parameters

Model	BLA-6001
LEDs	SMD 3030 high power
LEDs	1pcs
CCT	W / WW/ CW
Dimension	43*32*7.5mm
Input Voltage	DC12V
Power Comsuption	1.8W
Luminous Flux	100-120LM
Beam Angle	155°-160°
Ingress Protection	IP65
Cases	Anti-UV, Anti-static, flame retardant , ABS+Lens
Installation	3M adhesive tape / screws
Pixel Pitch	180mm*180mm
Connection	20pcs
Life Span	50,000H
Operating Temp	-20° ℃ ~ +60° ℃

The tech-specification may be changed because of the technology improvement.

Connection



Application



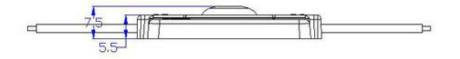
Mainly used for lighting box, signage, and advertisement lighting.

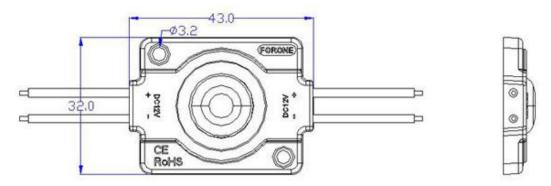
Features:

Beam Angle : 155-160°

- Used for one face lighting box (Depth>10cm)
- Recommend distance between two modules : 180*180mm
- DC 12V input voltage , CVCC (constant voltage , constant current) design , more stable with longer life time
- Osram 3030 high power SMD . High brightness , good uniformity
- High efficiency ,low energy cost , save more cost and time on the installation

Dimension








Notes:

- 1. Power wire should be \leq 5m
- 2.20pcs modules per chain maximum
- 3.Please cut the module as the guide informed
- 4.Only work with thermal adhesive tape 5.Must be installed on the heat conduction material like : aluminum , iron, etc.





Application



LED module used for lighting channel letter making:







Process





product certification: 产品认证: CE FC ROSH